NOTE:

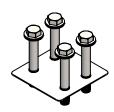
8

1) THESE COMPONENTS ARE TO BE USED DURING A DIRECT BOLT-IN INSTALLATION OF SEAKEEPER MODEL 16/18.

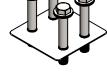
2) THE 4 GASKET PADS MUST BE USED BETWEEN THE ALUMINUM SEAKEEPER FRAME AND ANY DISSIMILAR METAL STRUCTURE THAT THE SEAKEEPER WILL BOLT AGAINST.

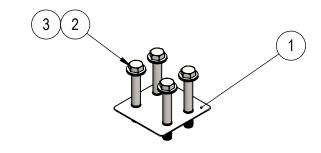
3) THE BOLTS SUPPLIED ARE GRADE 5 ZINC PLATED ALLOY STEEL, M14-2.0 X 100mm LONG. ANY OTHER LENGTH NEEDED MUST BE SUPPLIED BY INSTALLER. SEAKEEPER RECOMMENDS THE USE OF LOC TITE 243 BLUE THREAD SEALANT ON ALL BOLTS. SEAKEEPER ALSO RECOMMENDS USING A MARINE GRADE SILICONE SEALANT UNDER EACH WEDGE LOCK WASHER TO HELP PREVENT CORROSION OF BOLTS.

REV NO.	ECN NO.	ZONE	DESCRIPTION	DATE	APPRVD.
1	0757		RELEASED FOR PRODUCTION	11/22/2019	WMG




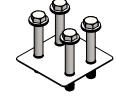






ATTACH TO SEAKEEPER, WIRE TIE TO EYEBOLT





4	90542	SEAKEEPER 18 BOLT-IN CLEARANCES		1	
3	60558	WASHER, WEDGE LOCK 3/4", .79 ID X 1.21 OD.	ALUM/ZINC PLTD	16	
2	60296	HHCS M14-2.0 X 100mm LG. GRD 8.8	ZINC PLTD STL	16	
1	11182	SEAKEEPER 16/18 FRAME ISOLATION GASKET	.063 THK GAROLITE G10	4	
ITEM NO. PART NO. DESCI		DESCRIPTION	MATERIAL	QTY.	NOTE
			140		

	PROPRIETARY AND CONFIDENTIAL THE INFORMATION CONTAINED IN THIS DRAWING IS THE SOLE PROPERTY OF	SEAKEEI Seakeeper Inc. 45310 Abell House Lane, Suite 350		
WEIGHT - LBS :	SEAKEEPER INCORPORATED. ANY REPRODUCTION IN PART OR AS A WHOLE WITHOUT THE WRITTEN PERMISSION OF SEAKEEPER IS PROHIBITED.	NAME: SEAKEEPER 16/18 BOLT		
W C E C C E	DRAWN: DATE: WMG 22NOV2019 ENG APPR: DATE: DDG 22NOV2019 PROD APPR: DATE:	DWG NUMBER 90548	REV. NO.	SHEET NO.